



go again

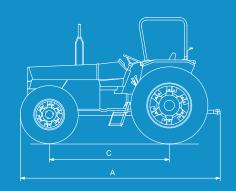
The ergonomically-arranged controls make the operator's work easier and more comfortable. The forward tilting hood gives easy access to the engine for maintenance operations.

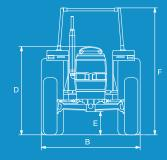
The four-post ROPS can be equipped with a sun canopy. In addition to this, the tractor can be supplied with a cab as an option.

The tractor range includes one model with 2 or 4 wheel drive and three transmission options for increased versatility and maximum performance.



Key: ● standard ○ option – not available		8860
Engine		
direct-injection Perkins engine		1104A-44
max. power ISO	hp/kW	83.6 / 61.5
max. torque	lb. (Nm)	213 (289)
displacement/nr. of cylinders	cu. in. (cm ³)	268.5 (4400) / 4
fuel tank capacity	gal. (lt)	23 (86)
Clutch		
independent dry dual clutch	in. (mm)	12 (3048)
Fransmission		
base gearbox: 12FWD + 4REV		
reverse shuttle + base gearbox: 12FWD + 12REV		•
reverse shuttle + base gearbox + creeper: 24FWD + 12REV		0
Power take-off		
2 speeds 540/750 rpm		•
2 speeds 540/1000 rpm		
ground speed PTO		•
net PTO power ISO	hp/kW	76 / 56
WD front axle		
4WD mechanical engagement		•
maximum steering angle		55°
Twin-Lock hydraulic diff lock		0
Brakes		
oil-bath graphite-coated rear brakes - 10 discs		•
hydraulic trailer braking system		0
Hydraulic power lift		
STD lifting power	lb. (kg)	5700 (2600)
lifting power with 2 additional cylinders	lb. (kg)	8140 (3700) O
hydraulic flow @ remote	GPM (lt/min)	13.8 (52.3)
total hydraulic flow	GPM (lt/min)	20.2 (76.5)
Standard auxiliary valves STD / OPT		1/2
Driver seat and cab		
seat deluxe for cab		0
standard sprung seat		•
analog control panel		•
Neights and dimensions (in running order)		
rear tyres 4WD		18.4 - 30
A total length without ballast	in. (mm)	150 (3810)
B minimum width	in. (mm)	73.6 (1870)
C wheelbase 2WD/4WD	in. (mm)	92.1 / 91.2 (2340 / 2316)
D height to steering wheel	in. (mm)	67.7 (1720)
E max ground clearance 4WD	in. (mm)	19.9 (430)
F height to ROPS	in. (mm)	102 (2590)
F height to top of cab weight (without ballast) 4WD	in. (mm) Ib. (Kg)	102 (2590) 6923 (3147)





Landini is a trademark of Argo Tractors S.p.A. via G. Matteotti, 7 | 42042 Fabbrico [RE] Italia t. +39.0522.656.111 | f. +39.0522.656.476 webmaster@argotractors.com www.argotractors.com

















The warhorse is raring to

The 60 series tractors (8860) with either two or four-wheel drive are the warhorses of Landini's stable: never tamed and always raring to go, they are ideally suited for all-round use.

Featuring a simple, economy–driven design, the 60 Series tractors deliver excellent performance and functionality for maximum reliability and extended life.

The new environment-friendly Perkins 1104A series 4-cylinder engines offer high fuel efficiency, low noise and reduced emissions while delivering a high torque backup.

The driver's seat is mounted on an ample platform and equipped with a fully adjustable sprung seat to maximise the driving comfort.



New Perkins 1104A series engines

The 60 Series tractor (8860 model) is equipped with the new Perkins 1104A 4-cylinder engine. This engine delivers 83.6 HP (ISO), while offering high torque backup, improved fuel economy, low noise and reduced emissions.

The forward tilting hood provides easy access to the engine for routine service and maintenance. (*fig. A*)

New 4WD front axle

The latest-generation four-wheel drive axle with mechanical engagement features epicyclic final drives and allows a 55° steering angle. (*fig. B*)

Three options of modular transmission

The base transmission features a four-speed, three-range gearbox with reverse which provides 12FWD+4REV speeds.

The second option includes a power shuttle which allows the driver to reverse all speeds of the base gearbox thus obtaining 12FWD+12REV speeds.

The third option with creep speed unit provides a total of 24FWD+12REV speeds. The centrally-located power shuttle lever allows the driver to reverse all gears and engage the creep speed option with maximum comfort. *(fig. C)*

Analog instrument panel

The control panel features analog instruments for simple and fast reading and provides the operator with real-time information for proper tractor and implement operation. (*fig. D*)







60 series: sin and durabi

3

landini

plicity, economy, reliability lity are the secret of its success


OMO



Ample and co

With fully as steering and e the driver's seat maximum comf optionally equip A cab with available as an c





Mechanically-operated PTO clutch lever

The mechanically-operated clutch lever enables smooth and progressive engagement of the PTO. The 1 3/8-inch rear PTO provides, in addition to the ground speed, two base speeds of 540/750 rpm and two optional speeds 540/1000 rpm for enhanced versatility. (*fig. E-F*)

Twin Lock: optional simultaneous front and rear diff locks

The rear and front differential locks are hydraulically engaged by pedal ensuring smooth and efficient four-wheel drive. (*fig. H*)

Powerful hydraulics for power lift and auxiliary valves

The hydraulic system provides a maximum total flow of GPM 20,2 (76.5 l/min).

Equipped with Cat. 2 three-point linkage, the mechanical power lift provides position, draft, intermix and float control functions while ensuring a maximum lifting capacity of lb. 8140 (3700 kg.) (*fig.* E-G)

The 60 Series tractors features one standard and two optional simple- and double-acting auxiliary valves. *(Fig. H)*





mfortable driver's seat

djustable sprung seat, hydraulic rgonomically-arranged controls, allows the operator to work with ort. The four-post ROPS can be bed with a sun canopy. heating and ventilation is also ption. (*fig. I*)

